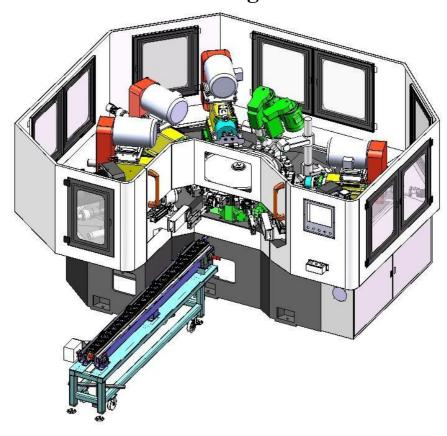
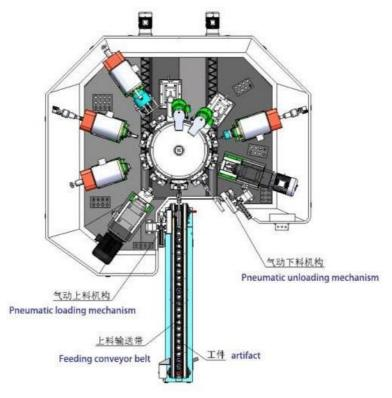
F&FL Seat Pillow Block Housing Combined Processing Line

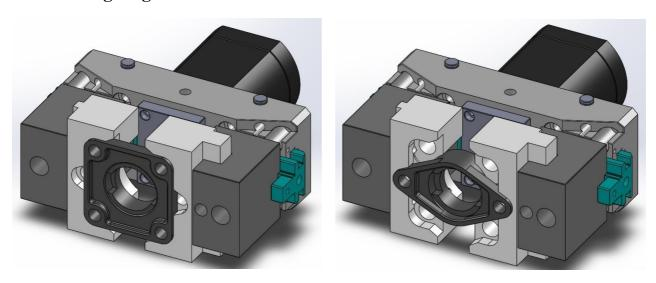


— Description of automatic assembly line process flow



- 1) First manually arrange the workpieces on the loading conveyor belt.
- 2) The workpiece is sent out via the feeding conveyor belt to the induction area for positioning.
- 3) The workpiece is sent to the machine tool fixture for clamping and processing by the pneumatic loading mechanism through induction.
- 4) After the workpiece is processed, the pneumatic unloading mechanism will send the workpiece to the unloading port and drop it into the unloading box.

二、 Tooling diagram



三、Process plan

